

- **CLIO 11**, by Audiomatica, is the newest measurement software for the CLIO System. The CLIO System is capable of measuring:
- electrical networks
- electronic equipment
- loudspeaker systems
- telephones & hearing aids
- environmental noise
- rooms acoustics
- quality of production lines

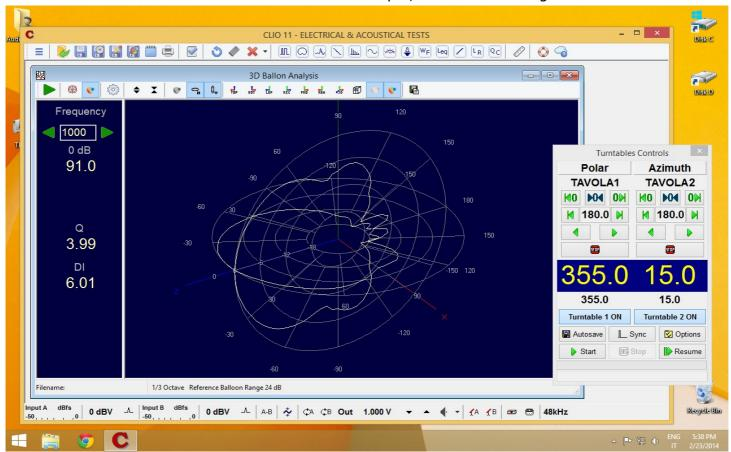
**CLIO 11** runs on a standard PC computer driving the measurement hardware and accessories supplied by Audiomatica; the power, precision and reliability of the resulting instrument is 100% warranted.

**CLIO 11** is fully compliant with Windows XP, Vista, 7 and 8.

**CLIO 11** has a brilliantly fresh new look allowing gesture controls while relying on an incredibly powerful design based on a huge work which is the synthesis of more than 23 years of experience and excellence in electro-acoustic measurements.

**CLIO 11** adds new exciting functionality:

- Enhanced Log Chirp and Sinusoidal measurement menu
- New Time-Frequency analysis post processing menu
- Redesigned 2-D and 3-D directivity analysis menu with powerful data export
- New Generator Control Panel with real-time Sweeper, Low Pass and High Pass filters



#### CLIO 11 MAIN SOFTWARE RELEASES AND VERSIONS

CLIO 11 controls the powerful Audiomatica FW-01 Firewire Audio Interface (24 bit @ 192kHz).

**CLIO 11 STANDARD:** Laboratory grade software with most of the features present.

**CLIO 11 QC:** Adds a **Quality Control Processor** for state-of-the-art testing and controlling a production line; also adds some particular applications like 3D measurement analysis.

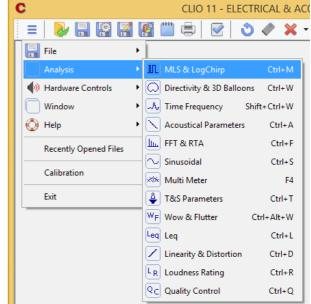
## **■ CLIO 11 MEASUREMENT TECHNIQUES**

Compared to other measurement systems, **CLIO 11** concentrates the power of many different instruments into a single one.

Three different measurement techniques are available for system identification and characterization:

- MLS & LogChirp analysis using either pseudorandom noise or logarithmic chirps as stimuli
- Sinusoidal Sweeps using sinusoidal signals
- FFT, RTA and 'Live' Transfer Function letting you the choice of any stimulus, even music. While other instruments offer one single possible measurement choice, CLIO 11 permits you to view the physical phenomenon like frequency response, impedance or other parameters, from different points of view. The final result will be then validated by the consistency of these measurements: as any expert technician knows, this is the correct approach that should always be adopted.

The following specialized control panels are dedicated to other **specific measurements**:



- Linearity and Distortion measures the non linear behavior of an electronic equipment
- Sound Level Meter a IEC61672 integrating sound level meter with Leq and frequency analysis
- Interactive L-C-R Bridge permits passive components measurement on the fly
- Wow&Flutter Meter with time and frequency analysis
- **■** Frequency Counter

Beyond measured results you get sophisticated **post-processing tools** for:

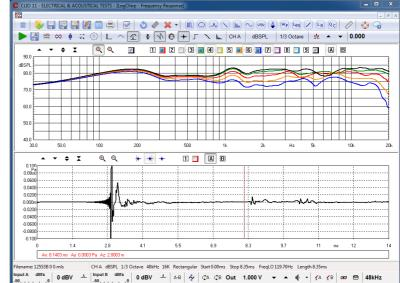
- Thiele&Small Parameters for loudspeaker characterization
- ISO 3382 Acoustical Parameters & STI for rooms and auditoria characterization
- **Directivity analysis** for loudspeaker as 2D Color maps, Circular or waterfall-like plots or 3-D Balloons analysis (only in QC version) for complete spatial characterization
- **Time-Frequency Analysis** to evaluate Cumulative Spectral Decays, Energy Time Frequency and Wavelet Analysis. Either as 3D plots or Color Maps.
- Loudness Rating Calculator for assessing RLR, SLR and STMR (only in QC version)

Using all the aforementioned measuring and post-processing techniques it is possible to tailor powerful **Quality Control** scripts that will manage and identify any production line of electronic or electronic accustic devices.

or electro-acoustic devices.

#### MLS & LOG CHIRP ANALYSIS

**CLIO 11** implements linear systems measurement with the well established MLS analysis technique now enriched by the possibility of using Logarithmic Chirps. The result is the system's **impulse response** measurement, by means of sophisticated algorithms; this lets you perform accurate anechoic analysis of loudspeakers and room acoustics evaluation. The measurement is highly accurate and extremely fast to execute; the data recorded by the computer, can be instantly analyzed or stored for later processing.



MLS & LogChirp

What MLS & LogChirp analysis gives you:

- Stimulus size up to 2MSamples.
- Joint Frequency & Impulse Response display
- Phase Response with Auto Delay Capture, Minimum and Excess phase calculation.
- Group Delay
- Impedance measurement
- Step response
- Energy-Time curve (ETC)
- Schroeder reverberant decay
- Selectable analysis window
- Manual or continuous time average
- Continuous measurement loop
- Mathematical operations on data
- Automatic near and far field merge
- Frequency smoothing (1/2 to 1/12 of oct)

#### SINUSOIDAL ANALYSIS

**CLIO 11** executes sinusoidal analysis with a digital filtering of input signal to achieve the highest noise-immunity; in this way you add the power of the PC to the most traditional frequency analysis. The sinusoidal technique is oriented to:

- Stereo sweep for simultaneous Frequency, THD, Rub&Buzz and Impedance response
- Phase response
- A/B channels difference response
- Continuous and stepped sweeps
- Sweep amplitude equalization vs. frequency
- Frequency resolution from 1/3 to 1/192 oct.
- 2nd to 10th harmonic + THD plot vs. frequency
- Fast-Track<sup>™</sup> Rub&Buzz plot vs. frequency
- Gating system with auto-delay for quasianechoic measurements

#### ■ FFT, RTA & 'LIVE' TRANSFER FUNCTION

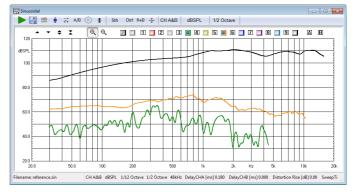
These measurements are implemented with an interactive control panel that permits the simultaneous display of time and frequency domains. Three operating modes:

- Narrowband FFT
- Octave bands RTA
- 'LIVE' transfer function

The main features are:

- Two channels measurement and display
- Internal + Event trigger with delay
- FFT from 512 points up to 256k points
- Linear or exponential averaging
- Max hold and min hold functions
- Linear or logarithmic frequency axis
- 1/1, 1/3 octave or 1/6 octave RTA display
- Equal Loudness Contours display
- Frequency smoothing
- ANSI CEA 2010 Power Test

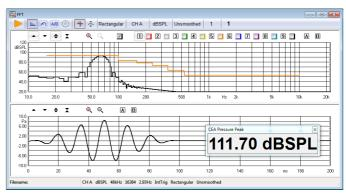
It is possible to easily execute bursted distortion measurements delivering, for a definable short period of time, very high power to the load.



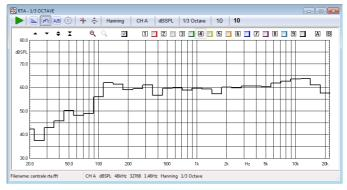
Frequency Response +THD + Harmonics



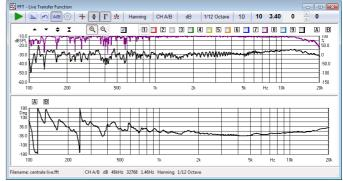
Frequency Response +Impedance + Rub&Buzz



CEA test with narrowband FFT



Octave Bands RTA



'Live' Transfer Function

#### MULTI-METER

The multi-meter control panel is a real-time, interactive instrument, measuring:

- SPL (dBSPL, dBPa, dBA, dBC)
- Voltage (V, dBV, dBu, dBr)
- Displacement (m, dBmeter)
- Velocity (m/s, dBm/s)
- Acceleration (g, m/s², dBm/s²)
- Current (A)
- Power (W)
- Frequency Counter (Hz)
- Distortion: THD, THD+N, IMD (%, dB)
- L-C-R Bridge (H, uF, Ohm)
- Crest Factor
- Fast and Slow integration

# SIGNAL GENERATOR

The programmable signal generator is capable of the following functions or signals generation:

- Sinusoids with burst and FFT bin round
- Optimized CEA burst
- Multitones & All Tones
- Linear or Logarithmic Chirps
- MLS (Maximum Length Sequences)
- Pink and White noise
- Wave files (.wav) playback and save
- Interactive Sweeper
- Real time Hi pass and Lo pass Filters

# ■ IMPEDANCE MEASUREMENT AND THIELE & SMALL PARAMETERS

The impedance measurement can be done with a direct connection to the analyzing hardware, with an external amplifier and a sensing resistor both in constant current or constant voltage configuration, using the Audiomatica QCBox Amplifier current sensing or by a two-channels Voltage/Current technique. The evaluation of T&S speaker parameters may use a single-pass, non-invasive, laser displacement measurement or the classical added-mass or known-volume methods with least square error routines.

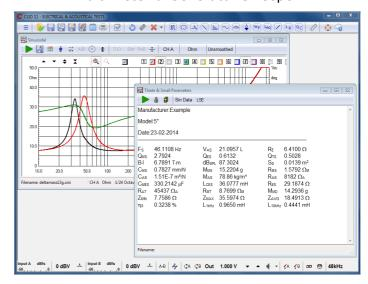
# ■ DIRECTIVITY & 3-D BALLOONS

**CLIO 11** has the capability of measuring and analysing the radiation characteristic of a loudspeaker in space. Dedicated hardware controls for turntable systems and software management routines help you while capturing the often huge amount of data needed. Then the Directivity Analysis and 3-D Balloons post processing routines permit the following analysis:

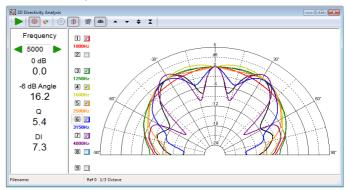
- Classical circular polar plots
- Color map directivity plots
- Waterfall-like directivity plots
- 3-D "Balloons" analysis
- Data export in text formats as EASE (.xhn), CLF (.tab) or impulse responses.



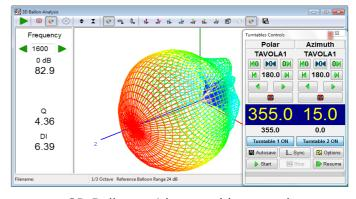
Multi Meter & Generator Sweeper



Impedance and T&S Parameters



Circular Polar Plot



3D Balloon with turntable controls

# **■ TIME FREQUENCY ANALYSIS**

The Time Frequency Analysis tool allows to postprocess impulse response measurements to obtain various representations of energy decay versus time.

The following results are possible:

- **■** Cumulative spectral decay (CSD)
- **■** Energy Time Frequency (ETF)

# **■** Wavelet Analysis

Graphs can be viewed as classical 3D, Waterfall like, plots or as Color maps.

## Leq ANALYSIS

With the Leq Analysis control panel it is possible to execute **real-time capture and level measurement** of any kind of signal present at CLIO's input. The behaviour of the instrument closely resemble that of a graphical level recorder plus direct-to-disk data capture. When analyzing an acoustical event this control panel gives you complete information about the equivalent continuous sound level (Leq) and related quantities according to IEC 61672 standard; if used together the RTA frequency analysis you get a complete **integrating sound level meter**.

#### ACOUSTICAL PARAMETERS & STI

With the Acoustical Parameters control panel it is possible to evaluate the acoustical behaviour of a room and carry out sophisticated post processing of a measured impulse response to calculate the acoustical parameters as defined by the **ISO 3382** standard. The **STI**, **Speech Transmission Index**, is also calculated. All these parameters are of common use to characterize auditoria, concert halls and are applicable to any room intended for speech or music reproduction.

#### LINEARITY AND DISTORTION

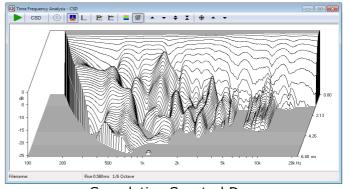
Linearity and Distortion analysis is a complete tool to inspect the non linear behavior of any electronic equipment as power amplifiers or preamplifiers.

- Up to 1250W/80hm (higher with external attenuator)
- THD vs. input or output
- SMPTE, DIN, CCIFF Intermodulation
- DUT's gain and deviation from linearity

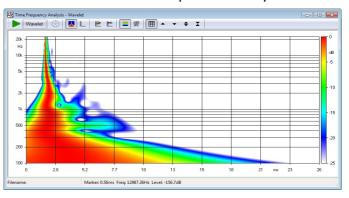
#### ■ WOW & FLUTTER ANALYSIS

**CLIO 11** executes Wow & Flutter analysis measuring the frequency modulation that follows instantaneous speed variations due to mechanical imperfections in analog recording or playback devices.

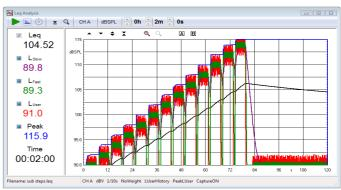
- IEC and NAB standards
- Time and frequency display



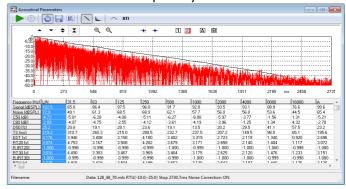
Cumulative Spectral Decay



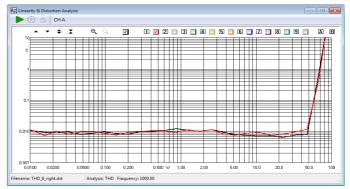
Wavelet Analysis



Leq Analysis



ISO 3382 Acoustical Parameters



Distortion measurement vs. output power

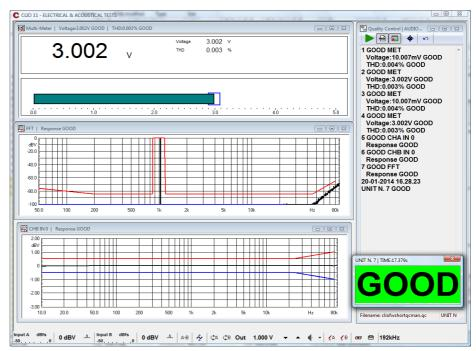
#### QUALITY CONTROL

The **Quality Control** software extension for **CLIO 11** is a powerful suite for executing state of the art production line testing. **CLIO 11 QC** is able to test the production of loudspeakers, drivers, microphones, amplifiers and any other electroacoustic device. **CLIO 11 QC** can interact with external hardware or production line controllers in addition to PC peripherals to implement a fully automatic line. **CLIO 11 QC** is also able to behave as a **TCP/IP measurement server** to let you write and implement your custom written code. **CLIO 11 QC** takes full advantage of all the measurement techniques found in the CLIO standard software adding a versatile script processor capable of handling a **virtually unlimited sequence of tests** to accomplish even the most complex tasks; on the other hand a **single ultra-fast sinusoidal test** may ensure you

production cycle times of less than 1 second.

Some of the quality control tests possible within one single pass:

- Frequency response and impedance response (mono or stereo tests)
- Average level
- Sensitivity (average or up to eight frequencies)
- Polarity
- THD response
- Single harmonic response (from 2nd to 10th)
- Fast-Track<sup>™</sup> Rub&Buzz
- T&S parameters (Fs, Qt, Qe, Qm, Cms, Mms, Mmd, Vas, Bl, dBSPL, Zmin)
- Loudness Rating (RLR,SLR, STMR)



#### **■ POWERFUL HARDWARE CONTROL**

The key feature of the CLIO System running **CLIO 11** is the precision, laboratory grade, **hardware control** that gives you complete, instant access to all the measurement parameters and let you easily interact via software to adapt your measurement interface to any environmental need; using CLIO you get **results** that are 100% warranted by the hardware interface built by Audiomatica.

- Stereo input and output control
- 0.1dB output level control

- Peak Meter to monitor input signal
- Output DC voltage control

# CLIO 11 integrates the software control for the Model 5

# Amplifier, Switching and Testing box:

- USB controlled
- 50W (80hm) output stage w/DC control
- Output stage current limit control
- 4 input w/phantom supply (programmable 0÷24V)
- 2 DC voltage measuring input
- I-Sense output with DC current measuring
- General Purpose I/O bits





VIA MANFREDI 12 - 50136 FIRENZE-ITALY TEL : +39-0556599036 - FAX : +39-0556503772

E-MAIL: info@audiomatica.com

WEB: www.audiomatica.com, www.cliosystem.com

